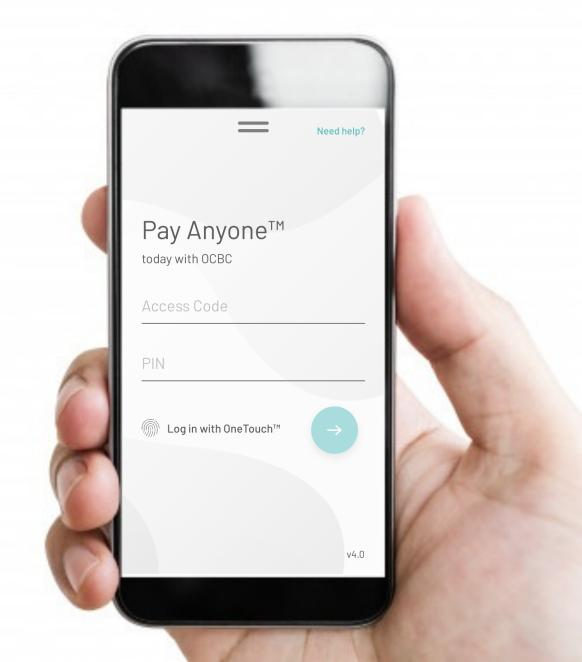
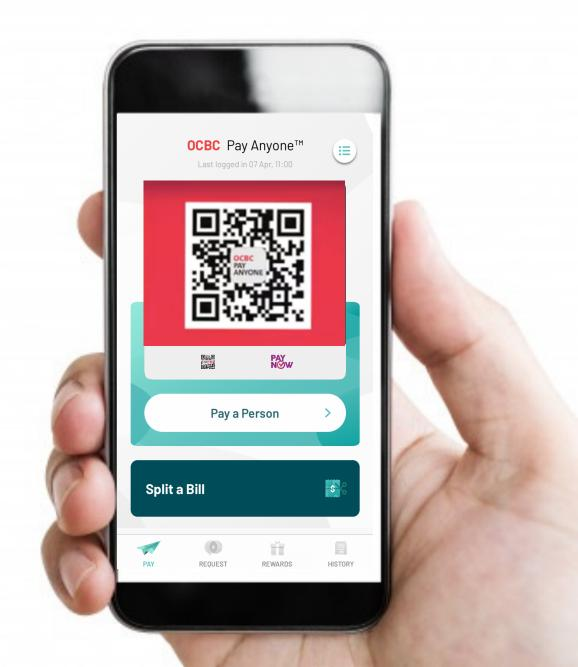
PAY ANYONE
HOW TO SCAN QR CODE AT
ATM TO WITHDRAW CASH




STEP 1: ENTER ACCESS CODE AND PIN



STEP 2: SCAN THE QR CODE ON THE ATM SCREEN



STEP 3:
SELECT OR KEY IN YOUR
PREFFERED AMOUNT YOU WISH
TO WITHDRAW CLICK THE
ARROW TO CONTINUE



STEP 4:
AND YOU'RE DONE.
COLLECT THE CASH
DISPENSED FROM THE ATM

