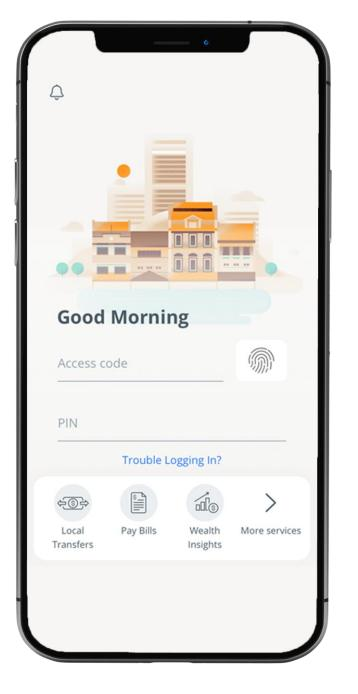
HOW TO ACTIVATE OCBC ONE-TOKEN (HARDTOKEN)

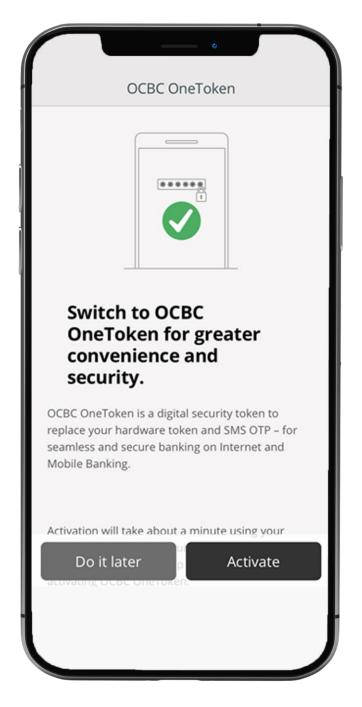




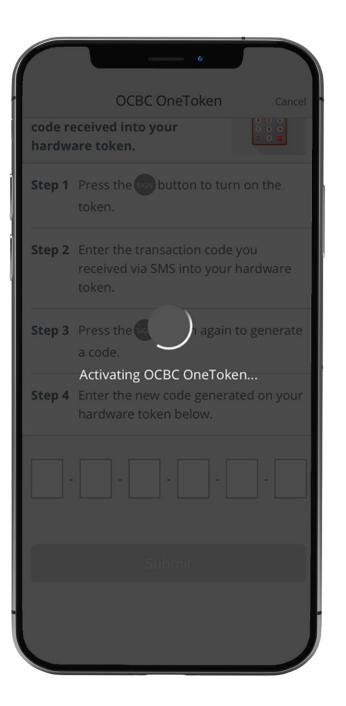
## STEP 1: LOGIN WITH ACCESS CODE AND PIN OR FINGERPRINT ID



## STEP 2: TAP ON "ACTIVATE" WHEN PROMPTED TO SET UP OCBC ONETOKEN



STEP 3: FOLLOW ON SCREEN INSTRUCTIONS > TAP ON "SUBMIT"



STEP 4:
YOUR OCBC ONETOKEN IS NOW
ACTIVATED. TAP ON "DONE"

