



OCBC BUSINESS CREDIT CARD MAINTENANCE FORM

Please complete this form and mail it back to us at:

OVERSEA-CHINESE BANKING CORPORATION LIMITED, OCBC Business Credit Card, Privy Box No: 920315, Singapore 929292

Your request will be processed within 3 business days.

All fields must be completed for your request to be processed. Please write clearly and use **BLOCK LETTERS**.

COMPANY DETAILS						
Registered Business Name (the "Company"):		Registration No.				
PART 1 – CARD REPLACEMENT / TERMINATION						
Cardholder's name as in NRIC/Passport :	ID numbe	er:				
OCBC Business Credit Card number :						
Please tick where appropriate						
(a) Please replace card (S\$25 card replacement fee applies) due to:						
□ Damaged / faulty card □ Lost / stolen card □ Card retained at ATM machine						
□ Change in cardholder's name to be embossed on card : □□□□□□□□□□□□□□□□□□□□□□□□□□□□□□□□□□□						
□ Change in Company name to be embossed on card :						
(b) Card termination:						
□ Please terminate card						
Please note: The outstanding amount of the terminated card will become due for immediate payment.						
PART 2 – CHANGE IN CARD LIMITS						
Cardholder's name as in NRIC/Passport :		ID number:				
OCBC Business Credit Card number : [
Please change card limit to : \$\$	Cardholder					
(min. S\$2,000, in increments of S\$500):	signature: Date:					
Cardholder's name as in NRIC/Passport :		ID number:				
Please change card limit to : S\$		r's				
(min. S\$2,000, in increments of S\$500):	signature:					
	Date:					
PART 3 – CHANGE IN MAILING ADDRESS / CONTACT PERSON FOR SUM REPORTS OR NOTIFICATIONS	MARY BILLI	ING STATEMENTS AND OTH	ER CARD			
Name of person to receive summary billing statements and other Card reports or notifications for and on behalf of the Business:	Designation:	: Contact number	er:			
□ Mr □ Mrs □ Mdm □ Ms						
New mailing address (leave blank if no change from current):						
Postal code:						

Page 1 Co. Reg. No.: 193200032W 032025

Oversea-Chinese Banking Corporation Limited 65 Chulia Street OCBC Centre Singapore 049513 Co.Reg.No.: 193200032W



DECLARATION & AGREEMENT ON BEHALF OF THE COMPANY

By signing below, I/we confirm that I/we am/are authorised to sign this application form for and on behalf of the Company.


In consideration of you processing our application (as stated herein), I/we hereby declare, warrant and agree:-

- i. That all information submitted above or otherwise in connection with my/our request(s) in this form are true and accurate in all respects;
- ii. that I/we understand, accept and agree the provision of the services requested is subjected to the terms of the OCBC Cardmember's Agreement (Business), a copy of which is available on the OCBC website (www.ocbc.com). I/we jointly and severally agree to be bound by the same which shall include any amendment, alteration and addition made thereto as may from time to time;
- iii. that I/we will supply any additional information and documentary proof as you may require and/or execute all documents and instruments and do all acts and things as may be required by you in connection with the processing of this form and the operation and maintenance of our OCBC Business Credit Card(s) with you;
- iv. that Oversea-Chinese Banking Corporation Limited ("OCBC") has the right not to approve any of the request(s) in this form at its absolute discretion. I/We understand that in the event that my/our request(s) is rejected, OCBC is not under any obligation whatsoever to give me/us any reason or explanation.

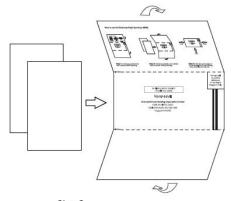
whatsoever to give the	us arry reasc	лгог ехріанацоп.		
To be signed by persons author (Sole Proprietorship – Sole Propri			lit Card Maintenance Forms: ompanies or LLP – As per directors'	or partners' resolution)
Authorised Person Name: ID no.: Date:	Authorise Name: ID no.: Date:	ed Person	Authorised Person Name: ID no.: Date:	Authorised Person Name: ID no.: Date:
FOR BANK'S USE ONLY				
Attended/reviewed by: Staff ID, St Signature	tamp &	Checked by: CSM/BN branches only)	// Name, Stamp & Signature (for	Branch Stamp (for branches only)

Page 2

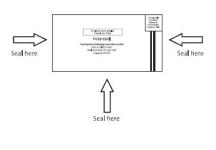
How to use the Business Reply Envelope (BRE)



Step 1Fold along the dotted lines. Fold the top and bottom sections inwards with the mailing address in front.



Step 2 Enclose your documents within the sleeve created in Step 1.



Step 3Seal the edges with clear tape to secure your documents inside.

BUSINESS REPLY SERVICE PERMIT NO. 01808

ես||գկվլես||վլկլվ||

OVERSEA-CHINESE BANKING CORPORATION LIMITED

OCBC BUSINESS CREDIT CARD PRIVY BOX NO: 920315 SINGAPORE 929292 Postage will be paid by addressee. For posting in Singapore only.

Co. Reg. No.: 193200032W