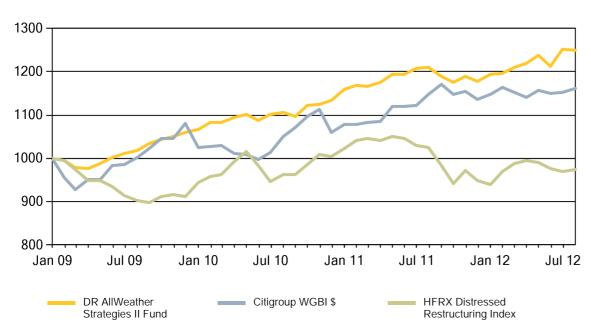
DR AllWeather Strategies II Fund

July 2012

Performance

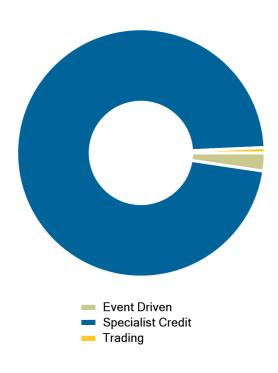


Monthly Returns

	Jan	Feb	Mar	Apr	May	Jun	Jul	Aug	Sep	Oct	Nov	Dec	YTD
2012	0.14%	1.20%	0.89%	1.39%	-2.00%	3.32%	-0.21%						4.76%
2011	0.61%	-0.14%	0.75%	1.62%	-0.03%	1.26%	0.18%	-1.83%	-1.00%	1.04%	-0.93%	1.36%	2.85%
2010	1.49%	0.08%	1.14%	0.56%	-1.17%	1.24%	0.47%	-0.93%	2.25%	0.31%	0.72%	2.41%	8.85%
2009	-0.54%	-1.52%	-0.21%	1.21%	1.43%	0.76%	0.77%	1.54%	0.89%	0.74%	0.88%	0.53%	6.62%

*DR Momentum AllWeather Strategies II Fund, class fund of Momentum AllWeather Strategies Limited, was launched on 1st January 2009. Effective 1st December 2011, DR Momentum AllWeather Strategies II Fund shareholders in Momentum AllWeather Strategies Limited received DR AllWeather Strategies II Fund shares in DR Funds Limited. Until 1st December 2011, the performance data disclosed above is that of DR Momentum AllWeather Strategies II Fund, a class fund of Momentum AllWeather Strategies Limited.

Strategy Allocation



Event Driven	2.35 %
Event Driven	2.35 %
Specialist Credit	96.95 %
Distressed Securities	96.95 %
Trading	0.70 %
Multi Process	0.70 %
Tactical Trading	0.00 %

Fund Summary

DR AllWeather Strategies II Fund holds assets that the Investment Manager determines either lack a readily assessible market value or lack liquidity as a result of market and other circumstances. Effective 1st December 2011 no further shares in DR AllWeather Strategies II Fund will no longer be issued to redeeming investors.

Alternative

Inception Date:	01 Dec 2011
Initial Launch Date*:	01 Jan 2009
Current Price:	\$125.05
MTD Return:	-0.21 %
YTD Return:	4.76 %
Annualised Return Since Initial Launch:	6.44 %
AUM:	\$91m

Return Analysis (Since Initial Launch)

	DR AllWeather Strategies II Fund	Citigroup WGBI \$	HFRX Distressed Restructurin g Index
Rolling 1 Year	3.30 %	1.33 %	-5.06 %
Rolling 3 Years	22.75 %	15.99 %	7.95 %
Rolling 5 Years	N/A	N/A	N/A
Annualised Return	6.44 %	4.30 %	-0.75 %
Cumulative Return	25.05 %	16.28 %	-2.65 %
% of Positive Months	72.09 %	67.44 %	46.51 %
Highest Month Return	3.32 %	3.64 %	3.49 %
Lowest Month Return	-2.00 %	-5.03 %	-4.18 %
Maximum Drawdown	-2.81 %	-7.60 %	-10.52 %

Risk Analysis (Since Initial Launch)

	DR AllWeather Strategies II Fund	Citigroup WGBI \$	HFRX Distressed Restructurin g Index
Annualised Volatility	3.86 %	7.16 %	6.96 %
1 Year Volatility	5.38 %	4.53 %	8.39 %
3 Year Volatility	3.92 %	6.69 %	7.08 %
Sharpe Ratio (3%)	0.89	0.18	-0.54
Correlation to Index		0.270	0.416

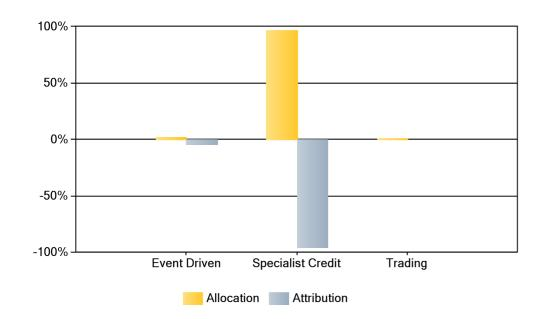
Fund Structure

Taria Otractare	
Structure	Class Fund
Subscriptions	N/A
Redemptions	N/A
Redemption Notice	N/A
Management Fee	0.00%
Performance Fee	0.00%
ISIN Code	BMG2921N1121
Custodian	HSBC Bank Bermuda Limited
Auditors	KMPG Audit, Luxembourg
Fund Sub Custodian	HSBC Securities Services (Luxembourg) S.A.
Fund Sub Administrator	HSBC Securities Services (Luxembourg) S.A.
Registered Address	16, Boulevard d'Avranches L-1160 Luxembourg
Contact Details	Fax number: +352 27025 380 Email: TransferAgency@lu.hsbc.com Telephone: +352 404 646 766

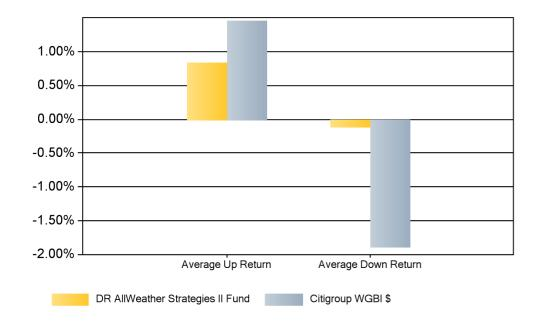


DR AllWeather Strategies II Fund - July 2012

Strategy Allocation and Attribution Analysis (One Month)



Upside & Downside Capture vs Citigroup WGBI \$ (Since Initial Launch)



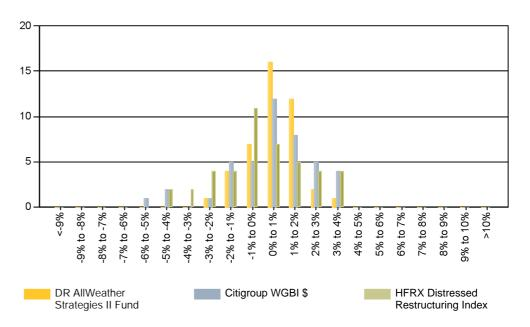
Top Fund Contributors

(One Month)

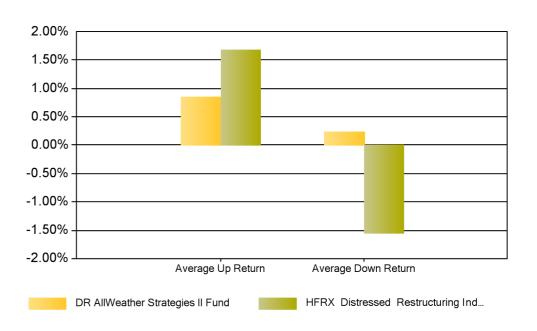
Fund	Strategy	Contribution
Cerberus Institutional Overseas IV, Ltd	Specialist Credit	0.09 %
Harbinger Capital Partners Offshore Fund I, Ltd.	Specialist Credit	0.07 %
Harbinger Capital Partners Special Situations Offshore Fund, L.P.	Specialist Credit	0.03 %

Return Frequency Distribution

(Since Initial Launch)



Upside & Downside Capture vs HFRX Distressed (Since Initial Launch)



Top Fund Detractors

(One Month)

Fund	Strategy	Contribution
Cerberus International, Ltd.	Specialist Credit	-0.53 %
Marathon Special Opportunity Fund Ltd.	Specialist Credit	-0.10 %
Lampe Conway Capital Offshore Fund, Ltd	Specialist Credit	-0.03 %

About Pioneer Alternative Investments

Pioneer Alternative Investments (PAI) is a leading alternative investment management firm with over \$1.6bn assets under management in fund of hedge funds products (30 June 2012). PAI's fund of hedge fund product offering covers the risk spectrum from low to high volatility, with each product benefiting from strong infrastructure and process.

Legal Notice

DR Funds Limited has been specifically created to aggregate and manage certain illiquid investments. Effective 1st December 2011, DR Momentum AllWeather Strategies II Fund shares in DR Fund kImited. Until 1st December 2011, the performance data disclosed above is that of DR Momentum AllWeather Strategies II Fund shares in DR Fund (the 'DR Fund') is a class fund of DR Funds Limited, a Bermuda based multi-class fund company incorporated on 11th October 2011. Shares in the DR Fund will not be redeemable at the option of the shareholder until the holdings of the Illiquid assets, in whole or in part, become liquid. As assets become liquid, holders of shares in the DR Fund will receive cash equal to their pro-rata holding of shares in the DR Fund in exchange for an equivalent portion of their shares in the DR Fund. Small amounts of cash received in respect of assets in the DR Fund may not be paid immediately, but held until aggregated with larger cash amounts. The comparison to the Clit World Government Bond Index (\$) and HFRX Distressed Securities Index are provided for Illustrative purposes only. They are not the benchmarks of the DR Fund. They are not meant as a direct comparison in terms of DR Fund performance and no reliance should be placed on it in this respect. Past performance does not guarantee and is not indicative of future results. Investments involve certain risks, including political and currency risks. Investment return and principal value may go down as well as up and could result in the loss of all capital invested. Investments employing the strategies described in this document are by nature highly speculative and may be volatile, involve leverage, be a effected by lack of liquidity or lack a readily assessable market value. More recent returns may be different than those shown.

Please contact your sales representative for more current performance results. This material is not a prospectus and does not constitute an offer to buy or a solicitation to sell any shares of the DR Fund are not requised

